



## The Helix K-Style anti-backlash nut

This is the newest design in our series of zero backlash and wear compensating nuts. The Torsional Anti-Backlash (TAB) nut design offers high axial stiffness and extremely low drag torque. The nuts are rated for moderate to high dynamic and static load ratings.

Made from our Helix® proprietary self-lubricating polyacetal with Teflon® micro powder, this nut is available in a full range of leadscrew sizes from  $\frac{1}{4}$ " (6mm) to  $\frac{3}{4}$ " (20mm) diameters on an extensive list of leads from less than .039" (1mm) to greater than 2.00" (50mm). The leadscrews for these nuts are made from 300 series stainless or

4140 alloy steel with optional Teflon® coating finish for reduced friction, increased efficiency and longer nut life. This nut offers reduced components and ease of assembly with flanges and thread mounts interchangeable with the competition.

Custom mounting configurations are also available. The design has a shortened nut length to reduce the OAL or increase stroke length for a given leadscrew. Modifications can be made as required and this low torque/high axial stiffness design includes a unique machined version for applications that require a smaller nut size due to space limitations.

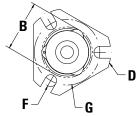
## **Nut Selection Guide**

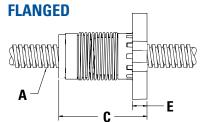
NUT STYLE	COST	LOAD	STIFFNESS	TORQUE
Axial Anti-backlash	low	medium	low	medium
Radial Anti-backlash	low	medium	medium	low
Torsional Anti-backlash	medium	high	high	very low

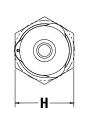
## **CALL TODAY FOR A QUICK & EASY QUOTE**

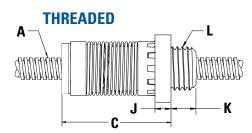
www.helixlinear.com 1-855-HELIXLT











	Screw Ø (A) in.	Nut Ø (B) in.	Nut Length (C) in.	Flange Ø (D) in.	Flange Thickness (E) in.	Mounting Hole Ø (F) in.	Bolt Circle Ø (G) in.	Dynamic Load (lbs.) in.	Max. Drag Torque (OZ-IN)
	.250	.70	1.6	1.12	.18	.144	.875	20	3
<u>ਵ</u>	.312	.87	1.8	1.50	.25	.203	1.125	30	3
(inch)	.375	.87	1.8	1.50	.25	.203	1.125	30	3
즲	.437	1.06	2.1	1.75	.25	.220	1.406	50	6
FLANGED	.500	1.06	2.1	1.75	.25	.220	1.406	75	6
귤	.562	1.30	2.5	1.75	.31	.220	1.750	90	6
	.625	1.30	2.5	1.75	.31	.220	1.750	150	6
	.750	1.63	2.8	2.38	.31	.220	2.000	250	7
	Screw Ø (A) in.	Nut Ø (B) in.	Nut Length (C) in.	Hex Across Flats Ø (H) in.	Hex Thickness (J) in.	Thread Length Ø (K) in.	Thread Size Ø (L) in.	Dynamic Load (lbs.) in.	Max. Drag Torque (OZ-IN)
	Screw Ø (A) in. .250	Nut Ø (B) in. .70	Nut Length (C) in. 1.6	Hex Across Flats Ø (H) in. .69	Hex Thickness (J) in.	Thread Length Ø (K) in.	Thread Size Ø (L) in. 7/16-20	Dynamic Load (lbs.) in. 20	Max. Drag Torque (OZ-IN)
ch)	. ,	.,	• ,,		. ,	• ,,		, ,	
(inch)	.250	.70	1.6	.69	.18	.25	7/16-20	20	3
	.250	.70 .87	1.6	.69	.18	.25	7/16-20 3/4-20	20 30	3
	.250 .312 .375	.70 .87 .87	1.6 1.8 1.8	.69 .88 .88	.18 .25 .25	.25 .37 .37	7/16-20 3/4-20 3/4-20	20 30 30	3 3 3
THREADED (inch)	.250 .312 .375 .437	.70 .87 .87 1.06	1.6 1.8 1.8 2.1	.69 .88 .88 1.00	.18 .25 .25 .25	.25 .37 .37 .37	7/16-20 3/4-20 3/4-20 15/16-16	20 30 30 50	3 3 3 6
	.250 .312 .375 .437	.70 .87 .87 1.06	1.6 1.8 1.8 2.1 2.1	.69 .88 .88 1.00	.18 .25 .25 .25 .25	.25 .37 .37 .37 .37	7/16-20 3/4-20 3/4-20 15/16-16 1 1/8-16	20 30 30 50 75	3 3 3 6 6

	Screw Ø (A) mm	Nut Ø (B) mm	Nut Length (C) mm	Flange Ø (D) mm	Flange Thickness (E) mm	Mounting Hole Ø (F) mm	Bolt Circle (G) mm	Dynamic Load (kg.)	Max. Drag Torque (N-m)
	6	17.8	40.6	28.6	4.8	3.7	22.2	9	.025
ric)	8	22.1	45.7	38.1	6.4	5.2	28.6	13	.025
(metric)	10	22.1	45.7	38.1	6.4	5.2	28.6	13	.025
	12	26.9	53.3	44.5	6.4	5.6	35.7	34	.040
FLANGED	14	33.0	63.5	44.5	8.0	5.6	44.5	41	.040
FF	16	33.0	63.5	44.5	8.0	5.6	44.5	68	.040
	18	41.4	71.1	60.5	8.0	5.6	50.8	113	.040
	20	41.4	71.1	60	8.0	5.6	50.8	113	.050
	Screw Ø (A) mm	Nut Ø (B) mm	Nut Length (C) mm	Hex Across Flats (H) mm	Hex Thickness (J) mm	Thread Length (K) mm	Thread Size (L) mm	Dynamic Load (kg.)	Max. Drag Torque (N-m)
	Screw Ø (A) mm	Nut Ø (B) mm 17.8	Nut Length (C) mm 40.6	Hex Across Flats (H) mm 17.5	Hex Thickness (J) mm 4.8	Thread Length (K) mm	Thread Size (L) mm 7/16-20	Dynamic Load (kg.) 9	Max. Drag Torque (N-m)
tric)	. ,	. ,	• ()			•	.,	, ,,,,	
(metric)	6	17.8	40.6	17.5	4.8	6.4	7/16-20	9	.025
	6 8	17.8 22.1	40.6 45.7	17.5 22.4	4.8 6.4	6.4 9.5	7/16-20 3/4-20	9	.025
	6 8 10	17.8 22.1 22.1	40.6 45.7 45.7	17.5 22.4 22.4	4.8 6.4 6.4	6.4 9.5 9.5	7/16-20 3/4-20 3/4-20	9 13 13	.025 .025 .025
	6 8 10 12	17.8 22.1 22.1 26.9	40.6 45.7 45.7 53.3	17.5 22.4 22.4 25.4	4.8 6.4 6.4 6.4	6.4 9.5 9.5 9.5	7/16-20 3/4-20 3/4-20 15/16-16	9 13 13 34	.025 .025 .025 .040
THREADED (metric)	6 8 10 12 14	17.8 22.1 22.1 26.9 33.0	40.6 45.7 45.7 53.3 63.5	17.5 22.4 22.4 25.4 31.8	4.8 6.4 6.4 6.4 8.0	6.4 9.5 9.5 9.5 9.5	7/16-20 3/4-20 3/4-20 15/16-16 1 1/8-16	9 13 13 34 41	.025 .025 .025 .040

Additional materials are available for higher loads and special applications.